


the van designed around you

New Renault Trafic has been redesigned to bring maximum efficiency and personalisation to your journey. With the choice from 2 lengths, 2 roof heights and panel van or crew van versions, the New Trafic range allows for customisation to find the right van for your day-to-day needs. The redesign of New Trafic has optimised storage space and comfort throughout the cabin, enhancing the mobile office and connectivity features, making every journey with New Trafic more enjoyable and efficient.



10 new advanced driver assistance systems

up to 4.15m load length



up to 8.9m³ load volume

up to 1166kg payload up to 2.5t towing capacity

84 litres of cabin storage





elegant functionality on the road



Dynamic and elegant, the exterior design of the New Renault Trafic is above all functional. The new C-shaped LED headlights and 30% larger electric-folding door mirrors bring a stylish look to the front of New Trafic, while also providing greater visibility. The ergonomic load area allows you to maximise storage and makes it more convenient than ever to transfer cargo. Emphasising the elegance of New Trafic, the 17" alloy wheels make a statement on the road and reflect the attention brought to even the smallest of details.



- up to 4.15m of load length thanks to the load-through bulkhead located underneath the passenger seat
 up to 8.9m³ of load volume
 the load area includes up to 18 anchorage points and 2 LED lights



optimised load area



With its class-leading load length of 4.15m* using the load-through bulkhead under the passenger seat, and its capacity of towing up to 2.5 tonnes, nothing can stop the New Renault Trafic. The ergonomically designed load area offers of up to 8.9m3 of volume, along with two LED lights as well as the 18 anchorage points* to maximise convenience.







- 84 litres of cabin storage including 3 litre alovebox
- 2. wireless smartphone charger
- 3. smartphone integration via AndroidAuto™ or Apple CarPlay™
- mobile office: middle passenger seat folds down to present laptop and clipboard storage

premium and spacious cabin

The completely redesigned interior on New Trafic brings some of the best features of the Renault Car range to the cabin, delivering a highly premium feel. A brand-new dashboard with chrome inserts and the 4.2" colour display on the instrument panel bring a true feel of quality to New Trafic, along with the 84 litres of convenient storage solutions. Enjoy your journey from start to finish with the new 8" EASY LINK multimedia system and stay connected through the smartphone integration brought by Android Auto or Apple CarPlay, all while charging your device on the new wireless smartphone charger.


*depending on versions.

Android Auto™ is a trademark of Google Inc. Apple CarPlay™ is a trademark of Apple Inc. Dashboard compartment covers are not available on right-hand drive vehicles.









driving made simple

Drive with complete peace of mind, New Trafic will make your journeys safer. A range of advanced driver assistance systems⁽¹⁾ and safety devices allow you to travel with confidence.

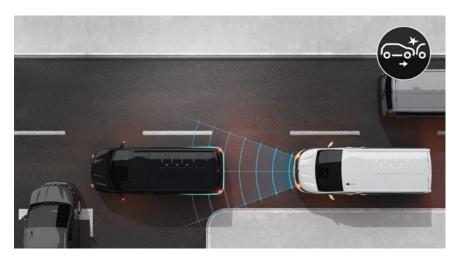
The 360° parking sensors


Front, rear and side sensors warn you of objects using an audible and visual signal. You no longer need to worry about damaging your bodywork (Optional).


Blind Spot Warning

This system warns the driver of vehicles in their blind spot and helps avoid collisions when manoeuvring. The driver is alerted by an LED light being activated in the corresponding door mirror (Optional).

(1) It is your responsibility to stay alert, drive safely and be in control of the vehicle at all times. Driver assist features have speed and other limitations and should not be relied on. For more information, please refer to the owner's manual or contact your local dealer.







an ever safer road

Active Emergency Braking System

This system is able to detect both moving and stationary vehicles. The driver is warned via a visual and audible alert, if the driver doesn't brake or doesn't brake hard enough the system supports with braking (Standard from Sport).

Adaptive Cruise Control

This allows you to maintain a safe distance from the vehicle in front. The system applies the brakes when this distance is too short and then accelerates once the road is clear again (Optional).

Lane Departure Warning

This system alerts the driver if they cross the central reservation line involuntarily (Standard from Sport+).

colours



Cumulus Blue(1) (3)



Urban Grey⁽¹⁾



Glacier White(1)



Magma Red^{(1) (3)}



Highland Grey⁽²⁾



Slate Grey⁽²⁾




Jet Black⁽²⁾



Carmin Red⁽²⁾

upholstery





'Kompo' upholstery

'Java' upholstery

wheels



16" 'Siras' wheel trim



17" 'Avens' alloy wheels



17" 'Avens' diamond cut alloy wheels

tyres

| Type of tyres | | Summer | | | | | | |
|-----------------------|--|--|--------------------------------------|--|--|--|--|--|
| Tyre/wheel size | 215/65 R16 | 205/65 R16 | 205/65 R16 | 215/60 R17 | 215/65 R16 | | | |
| Make | Goodyear EfficientGrip Cargo | Goodyear EfficientGrip Cargo | Bridgestone Duravis R660 | Goodyear EfficientGrip Cargo | Continental VanContact 4Season | | | |
| Fuel efficiency class | В | В | В | В | С | | | |
| Wet grip class | A | A | A | А | A | | | |
| Exterior noise (dB) | 70 dBA AT 50 mph 63.9 dBA AT 30 mph | 69 dBA AT 50 mph 61.9 dBA AT 30 mph | 72 dBA AT 50 mph 67 dBA AT 30 mph | 69 dBA AT 50 mph 62.7 dBA AT 30 mph | 73 dBA AT 50 mph 67.1 dBA AT 30 mph | | | |

Business





16" 'Siras' wheels



Kompo



image shown is left-hand drive.

technology

- DAB radio with Bluetooth connectivity, USB socket and AUX input
- \cdot 3.5" monochrome TFT driver information display
- · key 3 button folding with selective opening
- · 12v power socket (front)
- · 12v power socket in load area
- · 6 speed gearbox with gear shift indicator
- · ECO mode button

interio

- driver's seat with armrest height adjustable, lumbar adjustment
- · 'Kompo' upholstery
- electric front windows driver's side 'one touch' descending
- · interior cabin lighting
- · steering wheel reach and rake adjustment
- $\boldsymbol{\cdot}$ dashboard with geometric grain
- · front passenger bench seat
- closed glove box

exterio

- · full LED headlights with C-shaped DRL
- · 16" steel wheel trims
- door mirrors heated with electric adjustment and external temperature sensor
- · left side loading door unglazed
- · rear doors unglazed, 180°
- · 80-litre fuel tank
- · 20-litre AdBlue tank
- · spare wheel with anti-theft spare wheel holder
- roof bar fixings

safety and security

- · cruise control and speed limiter
- ESC (Electronic Stability Control) with Hill Start Assist and Grip Xtend
- anchorage points: 16 for Short wheel base (SWB) and 18 for Long wheel Base (LWB) weight allowed per anchorage ring: approximately 500kg
- · alarm Thatcham T1 volumetric alarm
- · airbag driver
- · full steel bulkhead

- · seatbelt reminder driver and passenger
- seatbelts 3 point height-adjustable seatbelts with pretensioners and load limiters
- deadlocking
- · ABS with EBD (Electronic Brake force Distribution)
- remote central locking
- · electronic immobiliser
- · 4 disc brakes

crew van adds:

- · 2nd row of 3 passenger bench seat
- · glazed bulkhead
- · left and right side loading doors glazed
- front passenger bench seat with underseat storage
- · interior side panels up to windows

Business+ (in addition to Business)





16" 'Siras' wheels





image shown is left-hand drive.

technology

- EASY LINK display with 8" touchscreen, DAB radio, Bluetooth and USB ports
- smartphone integration with Android Auto $^{\text{TM}}$ and Apple CarPlay $^{\text{TM}}$

interior

- · manual air conditioning with pollen filter
- mobile office (fold down middle passenger seat, with detachable A4 clipboard and laptop storage - not available on Crew Vans)
- · passenger bench seat with underseat storage

exterio

 body coloured door rail and rear tail light column with chrome grille

safety and security

- full steel bulkhead with load-through facility (not available on Crew Vans)
- wide view mirror (blind spot mirror in passenger sunvisor)
- · rear parking sensors

Sport (in addition to Business+)





17" 'Avens' alloy wheels



Java



 $image\ shown\ is\ left-hand\ drive.\ dashboard\ storage\ is\ open\ on\ right-hand\ drive.$

technology

- EASY LINK navigation with 8" touchscreen, DAB radio, Bluetooth and USB ports
- smartphone integration with Android Auto[™] and Apple CarPlay[™]
- connected navigation services 3 years included: Google search for places of interest, live traffic info and weather
- automatic headlights and rain sensitive front winers
- · 4.2" colour TFT driver information display

interio

- premium dashboard with horizontal grain and chrome styling
- · premium faux leather steering wheel
- · 'Java' upholstery
- · interior LED cabin lighting

exterior

- · 17" alloy wheels
- · body coloured front bumper and door mirrors
- · door mirrors electric folding

safety and security

- · 'Active Emergency Braking System'
- · 'Driver Attention Alert'
- front fog lights

crew van adds:

- · 2nd row of 3 passenger seats:
- individual seats with adjustable headrests, ISOFIX (left & right seat), 2 armrests and underseat storage
- left and right side loading doors glazed with opening windows

Sport+ (in addition to Sport)





17" 'Avens' diamond cut alloy wheels



Java



image shown is left-hand drive. dashboard storage is open on right-hand drive.

technology

· keyless entry

interior

· climate control

exterior

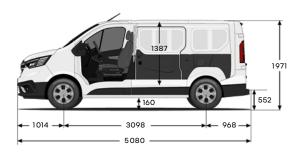
- · metallic paint
- · 17" alloy wheels with black inserts
- · body coloured side mouldings

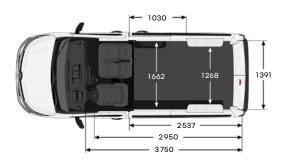
safety and security

- · rear parking camera
- · 'Lane Departure Warning'
- · 'Trafic Sign Recognition'

dimensions

L1H1 Van

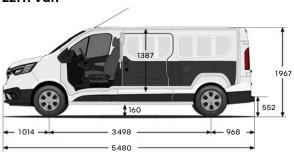


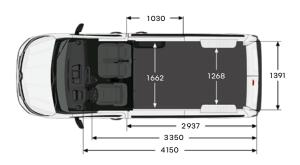






L2H1 Van





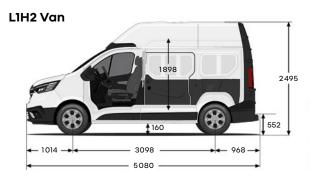


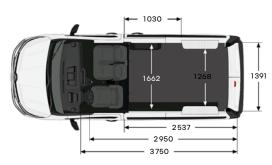


| H1 Van dimensions (mm) | L1H1 | L2H1 |
|---|-----------|-----------|
| Maximum load volume (m³) | 5,8 | 7,75 |
| Exterior dimensions | | |
| Overall length | 5080 | 5480 |
| Overall width with/without door mirrors | 1956/2283 | 1956/2283 |
| Overall height | 1971 | 1967 |
| Wheelbase length | 3 098 | 3 498 |
| Front overhang | 1014 | 1014 |
| Rear overhang | 968 | 968 |
| Loading area | | |
| Width x length of the load-through facility | 510 x 222 | 510 x 222 |
| Loading length on floor | 2 5 3 7 | 2937 |
| Loading length on floor (including load-through facility) | 2950 | 3350 |
| Loading length on floor (including load-through facility into footwell) | 3750 | 4150 |
| Loading length 400mm from the floor | tbc | 2937 |
| Loading area 1m from the floor | tbc | 2650 |
| Maximum loading area width | 1662 | 1662 |
| Width between wheel arches | 1268 | 1268 |
| Maximum loading area height | 1387 | 1387 |
| Sliding side door(s) | | |
| Sliding side door entry width 600mm from the floor | 907 | 907 |
| Sliding side door entry 100mm from the floor | 1030 | 1030 |
| Sliding side door entry height | 1284 | 1284 |

| L1H1 | L2H1 |
|------|---------------------|
| | |
| 1391 | 1391 |
| 1320 | 1320 |
| 552 | 552 |
| 160 | 160 |
| | 1391 1320 552 |

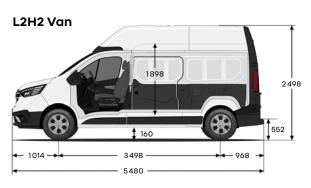
| H1 Van weights and loads (kg) | Li | L1H1 | | | | | |
|-------------------------------|-----------------------------|-----------------|-----------------|--|--|--|--|
| Version | SL28 | SL30 | LL30 | | | | |
| Gross vehicle weight | 2800 | 2900-3010 | 3 010-3 070 | | | | |
| Kerb weight | 1783 - 2066 | 1783 - 2066 | 1819-2102 | | | | |
| Max payload | 1017 | 1227 | 1251 | | | | |
| Max load on front axle | 1625 | 1625 | 1625 | | | | |
| Max load on rear axle | 1650 | 1650 | 1650 | | | | |
| Max towable weight | | | | | | | |
| Braked/unbraked Manual | aked Manual 750/2000 - 2500 | | 750/2000 - 2500 | | | | |
| Max towable weight | | | | | | | |
| Braked/unbraked Auto EDC | 750/1900 | 750/1690 - 1800 | 750/1630 - 1690 | | | | |

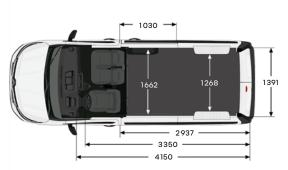
















| H2 Van dimensions (mm) | L1H2 | L2H2 |
|---|-----------|-----------|
| Maximum load volume (m³) | 6,7 | 8,9 |
| Exterior dimensions | | |
| Overall length | 5080 | 5480 |
| Overall width with/without door mirrors | 1956/2283 | 1956/2283 |
| Overall height | 2 4 9 5 | 2498 |
| Wheelbase length | 3 098 | 3 4 9 8 |
| Front overhang | 1014 | 1014 |
| Rear overhang | 968 | 968 |
| Loading area | | |
| Width x length of the load-through facility | 510 x 222 | 510 x 222 |
| Loading length on floor | 2537 | 2937 |
| Loading length on floor (including load-through facility) | 2950 | 3350 |
| Loading length on floor (including load-through facility into footwell) | 3750 | 4150 |
| Loading length 400mm from the floor | 2537 | 2937 |
| Loading area 1m from the floor | 2250 | 2650 |
| Maximum loading area width | 1662 | 1662 |
| Width between wheel arches | 1268 | 1268 |
| Maximum loading area height | 1898 | 1898 |
| Sliding side door(s) | | |
| Sliding side door entry width 600mm from the floor | 907 | 907 |
| Sliding side door entry 100mm from the floor | 1030 | 1030 |
| Sliding side door entry height | 1284 | 1284 |

| ntry width 70mm from the floor ntry height | L1H2 | L2H2 |
|---|------|------|
| Rear door | | |
| Entry width 70mm from the floor | 1391 | 1391 |
| Entry height | 1820 | 1820 |
| Loading sill | 552 | 552 |
| Ground clearance | 160 | 160 |

| H2 Van weights and loads (kg) | L1H2 | L2H2 |
|---|----------|----------|
| Version | SH30 | LH30 |
| Gross vehicle weight | tbc | tbc |
| Kerb weight | tbc | tbc |
| Max payload | tbc | tbc |
| Max load on front axle | 1625 | 1625 |
| Max load on rear axle | 1650 | 1650 |
| Max towable weight (Braked/unbraked Manual) | 750/2500 | 750/2500 |

pricing

| Trafic panel van | WLTP CO₂ (g/km) [†] | Combined fuel consumption (mpg) [†] | Basic price (£) | VAT 20% (£) | Total retail price (£)* | On the road price* |
|---|---------------------------------|--|--------------------|----------------|----------------------------|--------------------|
| Business | | | | | | |
| SL28 Blue dCi 110 Business Panel Van MY22 | 182 | 40.9 | £25,700 | £5,140 | £30,840 | £31,806 |
| SL28 Blue dCi 130 Business Panel Van MY22 | 182 | 40.9 | £26,450 | £5,290 | £31,740 | £32,706 |
| SL28 Blue dCi 150 Business Panel Van MY22 | 182 | 40.9 | £27,200 | £5,440 | £32,640 | £33,606 |
| SL30 Blue dCi 110 Business Panel Van MY22 | 184 | 40.4 | £26,200 | £5,240 | £31,440 | £32,406 |
| SL30 Blue dCi 130 Business Panel Van MY22 | 184 | 40.4 | £26,950 | £5,390 | £32,340 | £33,306 |
| SL30 Blue dCi 150 Business Panel Van MY22 | 184 | 40.4 | £27,700 | £5,540 | £33,240 | £34,206 |
| SH30 Blue dCi 150 Business Panel Van MY22 | tbc | tbc | £28,700 | £5,740 | £34,440 | £35,406 |
| LL30 Blue dCi 110 Business Panel Van MY22 | 186 | 39.8 | £26,900 | £5,380 | £32,280 | £33,246 |
| LL30 Blue dCi 130 Business Panel Van MY22 | 186 | 39.8 | £27,650 | £5,530 | £33,180 | £34,146 |
| LL30 Blue dCi 150 Business Panel Van MY22 | 186 | 39.8 | £28,400 | £5,680 | £34,080 | £35,046 |
| LH30 Blue dCi 150 Business Panel Van MY22 | tbc | tbc | £29,400 | £5,880 | £35,280 | £36,246 |
| Business+ | | | | | | |
| SL28 Blue dCi 130 Business+ Panel Van MY22 | 183 | 40.4 | £28,000 | £5,600 | £33,600 | £34,566 |
| SL28 Blue dCi 150 Business+ Panel Van MY22 | 183 | 40.4 | £28,750 | £5,750 | £34,500 | £35,466 |
| SL28 Blue dCi 150 Auto EDC Business+ Panel Van MY22 | tbc | tbc | £30,750 | £6,150 | £36,900 | £37,866 |
| SL30 Blue dCi 130 Business+ Panel Van MY22 | 185 | 40.4 | £28,500 | £5,700 | £34,200 | £35,166 |
| SL30 Blue dCi 150 Business+ Panel Van MY22 | 185 | 40.4 | £29,250 | £5,850 | £35,100 | £36,066 |
| SL30 Blue dCi 150 Auto EDC Business+ Panel Van MY22 | tbc | tbc | £31,250 | £6,250 | £37,500 | £38,466 |
| SH30 Blue dCi 150 Business+ Panel Van MY22 | tbc | tbc | £30,250 | £6,050 | £36,300 | £37,266 |
| LL30 Blue dCi 130 Business+ Panel Van MY22 | 186 | 39.8 | £29,200 | £5,840 | £35,040 | £36,006 |
| LL30 Blue dCi 150 Business+ Panel Van MY22 | 186 | 39.8 | £29,950 | £5,990 | £35,940 | £36,906 |
| LL30 Blue dCi 150 Auto EDC Business+ Panel Van MY22 | tbc | tbc | £31,950 | £6,390 | £38,340 | £39,306 |
| LH30 Blue dCi 150 Business+ Panel Van MY22 | tbc | tbc | £30,950 | £6,190 | £37,140 | £38,106 |
| Sport | | | | | | |
| SL28 Blue dCi 130 Sport Panel Van MY22 | 184 | 40.4 | £29,600 | £5,920 | £35,520 | £36,486 |
| SL28 Blue dCi 150 Sport Panel Van MY22 | 184 | 40.4 | £30,350 | £6,070 | £36,420 | £37,386 |
| SL28 Blue dCi 150 Auto EDC Sport Panel Van MY22 | tbc | tbc | £32,350 | £6,470 | £38,820 | £39,786 |
| SL28 Blue dCi 170 Sport Panel Van MY22 | tbc | tbc | £30,950 | £6,190 | £37,140 | £38,106 |
| SL28 Blue dCi 170 Auto EDC Sport Panel Van MY22 | tbc | tbc | £32,950 | £6,590 | £39,540 | £40,506 |
| LL30 Blue dCi 130 Sport Panel Van MY22 | 187 | 39.8 | £30,800 | £6,160 | £36,960 | £37,926 |
| LL30 Blue dCi 150 Sport Panel Van MY22 | 187 | 39.8 | £31,550 | £6,310 | £37,860 | £38,826 |
| LL30 Blue dCi 150 Auto EDC Sport Panel Van MY22 | tbc | tbc | £33,550 | £6,710 | £40,260 | £41,226 |
| LL30 Blue dCi 170 Sport Panel Van MY22 | tbc | tbc | £32,150 | £6,430 | £38,580 | £39,546 |
| LL30 Blue dCi 170 Auto EDC Sport Panel Van MY22 | tbc | tbc | £34,150 | £6,830 | £40,980 | £41,946 |
| Sport+ | | | | | | |
| SL28 Blue dCi 150 Sport+ Panel Van MY22 | 184 | 40.4 | £31,950 | £6,390 | £38,340 | £39,306 |
| SL28 Blue dCi 170 Sport+ Panel Van MY22 | tbc | tbc | £32,550 | £6,510 | £39,060 | £40,026 |
| SL28 Blue dCi 170 Auto EDC Sport+ Panel Van MY22 | tbc | tbc | £34,550 | £6,910 | £41,460 | £42,426 |
| LL30 Blue dCi 150 Sport+ Panel Van MY22 | 187 | 39.8 | £33,150 | £6,630 | £39,780 | £40,746 |
| LL30 Blue dCi 170 Sport+ Panel Van MY22 | tbc | tbc | £33,750 | £6,750 | £40,500 | £41,466 |
| LL30 Blue dCi 170 Auto EDC Sport+ Panel Van MY22 | tbc | tbc | £35,750 | £7,150 | £42,900 | £43,866 |
| | | | | | | |

pricing

| Trafic crew van | WLTP CO₂ (g/km) [†] | Combined fuel consumption (mpg) [†] | Basic price (£) | VAT 20% (£) | Total retail price (£)* | On the road price* |
|---|---------------------------------|--|--------------------|----------------|----------------------------|--------------------|
| Business - 6 seats | | | | | | |
| LL30 Blue dCi 130 Business Crew Van MY22 | tbc | tbc | £29,800 | £5,960 | £35,760 | £36,726 |
| Business+-6 seats | | | | | | |
| LL30 Blue dCi 130 Business+ Crew Van MY22 | tbc | tbc | £31,350 | £6,270 | £37,620 | £38,586 |
| Sport - 6 seats | | | | | | |
| LL30 Blue dCi 150 Sport Crew Van MY22 | tbc | tbc | £33,700 | £6,740 | £40,440 | £41,406 |
| LL30 Blue dCi 170 Auto EDC Sport Crew Van MY22 | tbc | tbc | £36,300 | £7,260 | £43,560 | £44,526 |
| Sport+-6 seats | | | | | | |
| LL30 Blue dCi 150 Sport+ Crew Van MY22 | tbc | tbc | £35,300 | £7,060 | £42,360 | £43,326 |
| LL30 Blue dCi 170 Auto EDC Sport+ Crew Van MY22 | tbc | tbc | £37,900 | £7,580 | £45,480 | £46,446 |

*All prices shown are the manufacturer's recommended retail prices. The "On The Road" price Includes delivery to the dealer premises, number plates and a four-litre starter pack of AdBlue® including funnel. 12 months government road fund licence (depending on CO₂ emissions) and the First Registration Fee of £55. Other goods or services supplied by agreement between the outsomer and the dealer are not included. †WLTP figures shown are for comparability purposes. Actual real-world driving results may vary depending on factors such as weather conditions, driving styles, vehicle load or any accessories fitted after registration. Depending on options fitted WLTP figures may differ. Please consult with local dealer or refer to www.business.rending.co.uk/goonfigurator for more information.

| LCV service plan | | MRRP (inc VAT) |
|---------------------------------|------------------------|----------------|
| dCi 110/dCi 130/dCi 150/dCi 170 | 5 Years / 66,000 miles | 0083 |
| dCi 150 Auto / dCi 170 Auto | 5 Years / 66,000 miles | £1,145 |

| LCV extended warranty | MRRP (inc VAT) |
|-----------------------|----------------|
| 5 Years/100,000 miles | £685 |

Service Plan Terms & Conditions The Service Plan offer is available on all LCV's. Valid at participating Renault dealers only and may be purchased up to 12 months after registration or before the first service (whichever is sooner). Vehicles must be ordered between 01 October 2021 and 31 December 2021 and registered by 31 March 2022.

The Renault Service plan covers the manufacturer's minimum maintenance programme requirements for the term of the Service Plan purchased (refer to the Warranty and Service sheet in the Handover Document wallet for details). The plan ends when you reach the age or mileage limit (whichever comes first). Services must be carried out in line with the manufacturer's minimum maintenance programme requirements and servicing intervals within +/-I month or 1,000 miles of the service interval and can only be carried out at a Renault Approved outlet. Service plans do not oover wear and tear items such as (but not limited to lyres, wiper blades or brackes. For Service plan full Terms & Conditions visit www.renault.co.ul/gowers. Cannot be part exchanged, refunded or transferred. All prices quoted are MRRP.

Extended Warranty Terms & Conditions The Extended Warranties are available on all LCV's (excluding ZOE Van). Valid at participating Renault dealers only and are available to purchase from first date of registration and may be purchased up to 12 months after registration. For full Extended Warranty Terms and Conditions visit www.renault.co.uk/extensions-of-warranties

options

| | | Business | Crew | | usiness nel | + Crew | | Ort | Spo | I | | | |
|--|-----|--------------|----------|-----|----------------|-----------|---------|----------|-----|----------|----------------|-------------|-----------------------|
| | Low | High roof | Low | Low | High roof | Low | Low | Low | Low | Low | Basic Price | Vat | Total Retail Price |
| connectivity | | | | | | | | | | | | | |
| Technology Pack1 ⁽¹⁾ EASY LINK navigation with 8" touchscreen, DAB radio, Bluetooth, USB ports and compatible with Apple CarPlay™ & Android Auto™ Connected navigation services - 3 years included: Google search for places of interest, live traffic info and weather | . 0 | 0 | 0 | _ | _ | _ | _ | _ | _ | _ | £990 | £198 | £1,188 |
| Wireless smartphone charger Hands-free key card with push button stop/start function | | | | | | | | | | | | | |
| Technology Pack 2 Wireless smartphone charger Hands-free key card with push button stop/start function | 0 | - | 0 | 0 | - | 0 | 0 | 0 | - | - | £220 | £44 | £264 |
| Additional key (third) | 0 | 0 | 0 | 0 | 0 | 0 | 0 | 0 | 0 | _ 0 | £55 | £11 | £66 |
| Battery interface | 0 | 0 | 0 | 0 | 0 | 0 | 0 | 0 | 0 | 0 | £50 | £10 | £60 |
| Coat hooks x2 (load area and on bulkhead) Conversion interface box | 0 | 0 | o | 0 | 0 | 0 | 0 | - 0 | 0 | - 0 | £12 £150 | £2 £30 | £14 £180 |
| EASY CONNECT dongle - adapter for fleet connectivity services | 0 | 0 | 0 | 0 | 0 | 0 | 0 | 0 | 0 | 0 | £150 £150 | £30 £30 | £180 |
| EASY LINK display with 8" touchscreen, DAB radio, Blustooth, USB ports and compatible with Apple CarPlay™ & | | | | | | | - 0 | - 0 | - 0 | | | | |
| Android Auto™ EASY LINK navigation with 8" touchscreen, DAB radio, Bluetooth, USB ports and compatible with Apple CarPlay™ | 0 | 0 | 0 | 0 | 0 | - | - | - | - | - | £450 £800 | £90 £160 | £540 £960 |
| & Android Auto ^{™ (1)} | | | | | | 0 | - | | | | | | |
| Connected navigation services - 3 years included: Google search for places of interest, live traffic info and weather | | £800 | | | £350 | | | | | | £350 | £160 | £960 |
| Hands-free keycard with push button stop/start function | 0 | 0 | - | 0 | | - | 0 | 0 | | | £150 | £30 | £180 |
| Wireless smartphone charger | 0 | 0 | 0 | 0 | 0 | 0 | 0 | 0 | 0 | 0 | £100 | £20 | £120 |
| Without spare wheel | 0 | 0 | 0 | 0 | 0 | 0 | 0 | 0 | 0 | 0 | | no Cost Op | otion |
| comfort & convenience Comfort Pack 1 ⁽⁹⁾ Heated driver's seat with non-heated passenger 2 seat bench or Heated driver's and heated passenger seat (2) Manual air conditoning with pollen filter | 0 | 0 | 0 | - | - | - | - | _ | - | | £990 | £198 | £1,188 |
| Door mirrors - electric folding Comfort Pack 2 ¹¹⁹ 2nd row of passenger seat with two dividing armrests | | | | | | | | - | | | | 0100 | 01140 |
| Individual seats with ISOFIX (left and right seats) and underseat storage Left and right side loading doors - glazed with opening windows Comfort Pack 3 ⁹¹⁰⁸ | | - | 0 | | - | 0 | | • | | • | £950 | £190 | £1,140 |
| Heated driver's seat with non-heated passenger 2 seat bench or | | 0 | 0 | 0 | 0 | 0 | 0 | 0 | | | £1,200 | £240 | £1,440 |
| Heated driver's and heated passenger seat (2) Climate control Luxe Pack (24) | | £1,200 | | | | £350 | | | | | £350 | £70 | £420 |
| 3 individual interior roof mounted spotlights for the 2nd row 2x15w roof mounted speakers for the 2nd row Reclining ability of the 2nd row of seats 2x sunblinds | - | - | - | - | - | - | - | 0 | - | 0 | £1,450 | £290 | £1,740 |
| Climate control (18) | 0 | o £1,050 | 0 | 0 | 0 £200 | 0 | o £2 | o 200 | - • | | £200 £1,050 | £40 £210 | £240 £1,260 |
| <u>Delete bulkhead</u> | 0 | 0 | - | 0 | 0 | - | 0 | - | 0 | | | no cost op | |
| Door mirrors - electric folding | 0 | 0 | 0 | 0 | 0 | 0 | | _ | | - | £50 | £10 | £60 |
| Easy clean polypropylene side pannels (25) | 0 | 0 | 0 | 0 | | 0 | 0 | 0 | 0 | 0 | £600 | £120 | £720 |
| Heated driver's and heated passenger seat (9) | 0 | 0 | 0 | 0 | 0 | 0 | 0 | 0 | 0 | 0 | £200 | £40 | £240 |
| Heated driver's seat with non heated passenger 2 seat bench (9) Interior side panels - load area (1) | 0 | 0 | <u> </u> | 0 | 0 | <u> </u> | 0 | 0 | 0 | <u> </u> | £200 £50 | £40 £10 | £240 £60 |
| LED loadspace lighting | 0 | 0 | 0 | 0 | 0 | 0 | 0 | 0 | 0 | 0 | £250 | £50 | £300 |
| Manual air conditoning with pollen filter | 0 | 0 | 0 | | | · | | | - | | £850 | £170 | £1,020 |
| Passenger's seat - height and lumbar adjustment with armrest (23) | 0 | 0 | 0 | 0 | 0 | 0 | 0 | 0 | 0 | 0 | | no cost or | |
| Plylining - reinforced resin coated plywood floor | 0 | 0 | 0 | 0 | 0 | 0 | 0 | 0 | 0 | 0 | £275 | £55 | £330 |
| Plylining - resin coated plywood floor | 0 | 0 | 0 | 0 | 0 | 0 | 0 | 0 | 0 | 0 | £175 | £35 | £210 |
| Plylining - sides and resin coated plywood floor | 0 | 0 | 0 | 0 | 0 | 0 | 0 | 0 | 0 | 0 | £630 | £126 | £756 |
| Plylining - sides and reinforced resin coated plywood floor | 0 | 0 | 0 | 0 | 0 | 0 | 0 | 0 | 0 | 0 | £730 | £146 | £876 |
| Rear door ladder with roof rack and walkway ⁽⁶⁾ | | - | 0 | 0 | | 0 | | | 0 | | £2,000 | £400 | £2,400 |
| Rear door ladder with roof rack (6) | 0 | | 0 | 0 | | 0 | 0 | 0 | 0 | 0 | £1,800 | £360 | £2,160 |
| doors & windows | | | | | | | | | | | | | |
| Glazing pack 1 (16) Heated rear window with rear wipers | | | | | | | | | | | | | |
| Glazed 180° opening rear doors Glazed right-side loading doors with an opening window Glazed rear quarter panels Glazed left side loading door with an opening window | 0 | 0 | - | 0 | 0 | - | 0 | - | 0 | - | £810 | £162 | £972 |
| Glazing pack 2 (%) Heated rear window with rear wipers | | | | | | | | | | | | | |
| Glazed tailgate Glazed right-side loading door with an opening window Glazed rear quarter panels | 0 | 0 | - | 0 | 0 | - | 0 | - | 0 | - | £855 | £171 | £1,026 |
| Glazed left side loading door with an opening window Extra-tinted windows | 0 | 0 | 0 | 0 | 0 | 0 | 0 | 0 | 0 | 0 | £175 | £35 | £210 |

 \circ

options

| • | Business Panel Crew | | Business+ | | + Crew | | | Sport+ | 1 | | | | |
|---|---------------------|----------|-----------|------|-----------|------|------|--------|----------|----------|----------------|-------------|-----------------------|
| | Low | High | Low | Low | High | Low | Low | Low | Low | Low | Basic Price | Vat | Total Retail Price |
| Glazing for side loading doors - non-opening windows (both) [21] | roof | roof | roof | roof | roof | roof | roof | roof | roof | roof | £210 | £42 | £252 |
| Opening windows in glazed side loading doors (both) (20) | 0 | | | 0 | 0 | | 0 | | 0 | | £280 | £56 | £336 |
| Rear quarter panels - glazed (16) | 0 | 0 | - | 0 | 0 | | 0 | - | 0 | - | £100 | £20 | £120 |
| Rear doors - 180° glazed, heated with rear wipers ⁽¹⁷⁾ | 0 | 0 | 0 | 0 | 0 | 0 | 0 | 0 | 0 | 0 | £150 | £30 | £180 |
| Rear doors - 270° unglazed - LWB only | 0 | - | 0 | 0 | - | 0 | 0 | 0 | 0 | 0 | £250 | £50 | £300 |
| Rear doors - 270° glazed - LWB only (17) | 0 | - | 0 | 0 | - | 0 | 0 | 0 | 0 | 0 | £300 | £60 | £360 |
| Rear tailgate - glazed, heated with rear wipers (17) | 0 | | 0 | 0 | | 0 | 0 | 0 | | 0 | £200 | £40 | £240 |
| Right Side loading door - unglazed | 0 | 0 | - | 0 | 0 | | 0 | - | 0 | - | £300 | £60 | £360 |
| driver assistance & safety | | | | - | | | | | | | | | |
| Advanced Driver Assist Pack 1 (3) (4) (5) (13) (15) (20) (22) Active Emergency Braking System | | | | | | | | | | | | | |
| Over Speed Prevention | | | | | | | | | | | | | |
| Blind Spot Warning Lane Departure Warning | 0 | - | 0 | 0 | - | 0 | - | - | - | - | £1,320 | £264 | £1,584 |
| Automatic high-beam | | | | | | | | | | | | | |
| _Adaptive Cruise Control | | | | | | | | | | | | | |
| Advanced Driver Assist Pack 2 (3 (5) (15) (20) | | | | | | | | | | | | | |
| Active Emergency Braking System Over Speed Prevention | | | | | | | | | | | | | |
| Over Speed Provention Blind Spot Warning | 0 | - | 0 | 0 | - | 0 | - | - | - | - | £1,220 | £244 | £1,464 |
| Lane Departure Warning | | | | | | | | | | | | | |
| <u>Automatic high-beam</u> | | | | | | | | | | | | | |
| Advanced Driver Assist Pack 3 (4) (5) (13) (22) | _ | _ | _ | _ | _ | _ | | | | | 0500 | 0100 | 0400 |
| Active Emergency Braking System Adaptive Cruise Control | 0 | 0 | 0 | 0 | 0 | 0 | - | - | - | - | £500 | £100 | £600 |
| Parking Pack (6)(10) | 0 | | 0 | 0 | | 0 | 0 | 0 | | | £745 | £149 | £894 |
| 360° parking sensors with rear parking camera | | £745.00 | | | £525.00 | | | 5.00 | | | | £105 | £630 |
| Safety Pack (5) | | | | | 2020.00 | | | | | | | 2.00 | 2000 |
| Automatic high-beam | 0 | 0 | 0 | 0 | 0 | 0 | 0 | 0 | - | - | £220 | £44 | £264 |
| <u>Traffic Sign Recognition</u> | | | | | | | | | | | | | |
| Visibility Pack Automatic headlights and rain sensitive front wipers | 0 | 0 | 0 | 0 | 0 | 0 | _ | _ | _ | _ | £270 | £54 | £324 |
| Accordate readings and rain sensitive from whers Front fog lights | O | O | O | U | O | O | - | _ | _ | - | £2/0 | £34 | E324 |
| | 0 | 0 | 0 | 0 | 0 | 0 | 0 | 0 | 0 | 0 | £470 | £94 | £564 |
| 360° parking sensors - front, rear and lateral ultra-sonic sensors (9) (10) | | £470.00 |) | | £250.00 |) | £25 | 0.00 | £25 | 0.00 | | £50 | £300 |
| 4.2" TFT colour driver information display | 0 | 0 | 0 | 0 | 0 | 0 | - | | | • | £50 | £10 | £60 |
| Active Emergency Braking System (5) | 0 | 0 | o | 0 | 0 | o | | | | • | £450 | £90 | £540 |
| _Airbag - front passenger with deactivation | 0 | 0 | 0 | 0 | 0 | 0 | 0 | 0 | 0 | 0 | £235 | £47 | £282 |
| <u> Airbag - front lateral, curtain and front passenger with deactivation</u> | 0 | 0 | 0 | 0 | 0 | 0 | 0 | 0 | 0 | 0 | £690 | £138 | £828 |
| All-weather tyres (8) | 0 | | o | 0 | 0 | o | | 0 | 0 | 0 | £200 | £40 | £240 |
| Automatic high-beam (6) | 0 | 0 | 0 | 0 | 0 | 0 | | 0 | 0 | 0 | £120 | £24 | £144 |
| Blind Spot Warning (8) (16) | 0 | 0 | 0 | 0 | 0 | 0 | | 0 | 0 | | £100 | £20 | £120 |
| | 0 | | 0 | 0 | 0 | 0 | - | | | _ | £150 | £30 | £180 |
| E-Call - automated emergency call (10) | 0 | | 0 | 0 | 0 | 0 | 0 | 0 | 0 | 0 | £50 | £10 | £60 |
| Engine speed limiter (56mph/90kmh or 62mph/100kmh or 68mph/110kmh) | 0 | 0 | | 0 | | | 0 | 0 | <u> </u> | <u> </u> | £65 | £13 | £78 |
| Lane Departure Warning (5) Over Speed Provention (5) (20) | 0 | 0 | 0 | 0 | 0 | 0 | 0 | 0 | 0 | | £500 £150 | £100 £30 | £600 £180 |
| Over Speed Prevention (5)(20) | | | | • | | | | | | | £220 | £30 £44 | £180 £264 |
| Rear parking sensors Rear parking camera (10)(14) | 0 | <u> </u> | 0 | - | | | | 0 | | | £375 | £75 | £450 |
| Rear view assist camera (14) (19) | 0 | | 0 | 0 | | 0 | 0 | 0 | 0 | 0 | £800 | £160 | £960 |
| Tow bar (13 pin plug, 9 wired) | 0 | 0 | 0 | 0 | 0 | 0 | 0 | 0 | 0 | 0 | £340 | £68 | £408 |
| Traffic Sign Recognition (5) | 0 | 0 | 0 | 0 | 0 | 0 | 0 | 0 | | | £150 | £30 | £180 |
| Tyre pressure monitoring system | 0 | 0 | 0 | 0 | 0 | 0 | 0 | 0 | 0 | 0 | £100 | £20 | £120 |
| Wide view mirror | 0 | 0 | 0 | | | | | | | | £50 | £10 | £60 |
| style | | | | | | | | | | | | | |
| Look Pack ⁽⁷⁾ | | | | | - | | | | | | | | - |
| Premium faux leather steering wheel | 0 | 0 | 0 | 0 | 0 | 0 | | | | • | £800 | £160 | £960 |
| 17" 'Avens' alloy wheels | | | | | | | | | | | | | |
| 17" 'Avens' alloy wheels (7) | 0 | 0 | 0 | 0 | 0 | 0 | - | - | - | - | £750 | £150 | £900 |
| Body coloured side mouldings | - | | | - | | - | 0 | 0 | | _ | £700 | £140 | £840 |
| Leather seats with airbag - front lateral, curtain (2) (12) | - | | | | | | - | 0 | | <u> </u> | £3,000 | £600 | £3,600 |
| Metallic paint | 0 | 0 | 0 | 0 | 0 | 0 | 0 | | | | £500 | £100 | £600 |
| Steering wheel - leather | - | | | | | | | 0 | - | 0 | £60 | £12 | £72 |

■: standard. o: optional. -: not available. (1) Not available with other plylining options (2) Must be taken with passenger's seat - height and lumbar adjustment with armrest (3) Must be taken with 360° parking sensors (4) Must be ordered with hands-free keycard (5) Must be taken with 4.2" TFT colour driver information display (6) Only available with rear doors - 180° glazed (7) Not available with all-weather tyres (8) Must be taken with 16" steel wheels (9) Must be taken with armrest (10) Must be taken with 16" steel wheels (9) Must be taken with 16" steel wheels (10) Must be taken with 16" steel wheels (

technical specifications

| | Blue dCi 110 | Blue dCi 130 | Blue dCi 150 | Blue dCi 150 EDC6 | Blue dCi 170 | Blue dCi 170 EDC6 | | | | | |
|--|--|--------------------------|--|---|--------------------|----------------------------------|--|--|--|--|--|
| Engine capacity/number of cylinders/valves | 1997/4/16 | 1997/4/16 | 1997/4/16 | 1997/4/16 | 1997/4/16 | 1997/4/16 | | | | | |
| Max. power kW ECC (hp) at rpm | 81 (110) at 3 5 0 0 | 96 (130) at 3 500 | 110 (150) at 3 500 | 110 (150) at 3 500 | 125 (170) at 3 500 | 125 (170) at 3 500 | | | | | |
| Max. torque Nm ECC at rpm | 300 at 1500 | 320 at 1500 | 350 at 1500 | 350 at 1500 | 380 at 1500 | 380 at 1500 | | | | | |
| Type of injection | common rail direct injection (2500 bar) | | | | | | | | | | |
| Fuel and tank volume (L) | diesel - 80 | | | | | | | | | | |
| Adblue® fuel tank volume (1) (L) | 24.7 | | | | | | | | | | |
| Emission control standard | Euro 6 d-full | | | | | | | | | | |
| Gearbox type | manual gearbox | manual gearbox | manual gearbox automatic gearbox dual clutch | | manual gearbox | automatic gearbox dual clutch | | | | | |
| Number of gears | 6 | | | | | | | | | | |
| Maintenance interval | up to 24,000 miles/2 years ⁽²⁾ | | | | | | | | | | |
| Performance | | | | | | | | | | | |
| Top speed (mph) | 103 | 109 | 109 | 110 | tbc | 115 | | | | | |
| 0-62 mph (s) | 16.8 | 14.3 | tbc | 11.6 | tbc | 10.6 | | | | | |
| Fuel consumption and emissions (3) | | | | | | | | | | | |
| Certification cycle | WLTP ⁽⁴⁾ | | | | | | | | | | |
| Combined fuel consumption (mpg) | 39.8-40.9 | tbc | tbc | tbc | tbc | tbc | | | | | |
| CO ² emissions (g/km) | 182-186 | tbc | tbc | tbc | tbc | tbc | | | | | |
| Steering | | | | | | | | | | | |
| Turning circle between kerbs (m) | short wheelbase: 12.4 - Long wheelbase: 13.8 | | | | | | | | | | |
| Turning circle between walls (m) | short wheelbase: 12.8 - Long wheelbase: 14.3 | | | | | | | | | | |
| Braking | | | | | | | | | | | |
| ABS with EBD (Electronic brake force distribution) | standard | | | | | | | | | | |
| Front: ventilated disks - Rear: solid disks Ø/width (mm) | 296/28 - 280/12 | | | | | | | | | | |
| Tyres | | | | | | | | | | | |
| Tyre/wheel size | | 205/65 R16 15/60 R17" | | standard : 215/65 R16 option : 215/60 R17" | | | | | | | |

^{- =} not available.. (1) homologation in progress. The actual consumption of fuel and AdBlue depends on the conditions of use of the vehicle, the equipment, the driving style of the driver and the load. (2) an engine consumes oil for lubricating and cooling its moving parts. it is normal to top up the oil once or several times between two changes. (3) WLTP figures shown are for comparability purposes. Actual real-world driving results may vary depending on factors such as weather conditions, driving styles, vehicle load or any accessories fitted after registration. Depending on options fitted WLTP figures may differ. Please consult with local dealer or refer to www.business.renault.co.uk/configurator for more information. (4) WLTP (Worldwide harmonized Light vehicles Test procedures): this new protocol makes it possible to obtain results much closer to those observed during the daily trips carried out than the NEDC protocol.

further information

| Vehicle | Classed As | Delivery to Dealer and Number Plates* | Vehicle Excise Duty | First Registration Fee | Total |
|------------|------------|--|---------------------|------------------------|-------|
| New Trafic | Van | £636 | £275 | £55 | £966 |

Information correct at time of publication *Inc VAT

Renault PRO+, the specialist brand



You're the expert in your field and at Renault PRO+ we're here to guide you through ours. We're passionate about delivering products and services to move your business forward. So when you choose to partner with Renault PRO+ you can expect:

Specialist network

Renault PRO+ Centres have a dedicated commercial vehicle specialist. So whatever you're seeking advice on, there's always someone to help.

Business Commitment

Come rain or shine, we have a set of commitments in place to help maximise uptime and minimise downtime.

The future today - 100% electric

Renault PRO+ has been building, selling and maintaining electric vans since 2011. So when you're looking to make the switch, you know who to speak to.

A tailored approach

Your vehicles are as unique as your business. That's why we have a programme of conversions to deliver exactly the product you want. From 'off the shelf' conversions to a more bespoke approach. We'll guide you through.

Renault services

3 Years Warranty

Your vehicle is covered by a warranty package for up to 3 years from date of first registration (unlimited mileage during the first 24 months, followed by a further 1 year limited to a total mileage of 100,000). Your Renault Dealer is able to repair or replace without charge, parts that are found to have a material or assembly defect that is recognised by Renault. The paintwork warranty runs for 3 years and the anti-corrosion warranty for 12 years.

For Warranty Terms and Conditions please visit www.renault.co.uk/warranty

3 Years Renault Assistance

Should you need it, we'll provide emergency roadside repairs or tow you to the nearest Renault Dealer. This service is available 24 hours a day and is provided for 36 months from the date of first registration (unlimited mileage for first 24 months, then limited to a total of 100,000 miles or 3 years, whichever comes first). Assistance is provided within the UK & Northern Ireland only at roadside, home and includes national recovery and onward travel. Assistance applies to mechanical or electrical defects which are covered by warranty.

For Renault Assistance and Terms and Conditions please visit www.renault.co.uk/assistance

LCV Service Plans & Extended Warranties

Renault's LCV Service Plans are the ultimate package to provide care free servicing for your new Renault LCV.

It really is the hassle free way to take care of your Renault and benefits from:

- Inflation Proof Servicing You know exactly what you'll pay and there are no hidden costs
- •Peace of Mind No matter where life takes you, we'll be there in over 5000 workshops across Europe
- Renault Expertise & Quality Our highly trained technicians know your Renault inside out

The Renault LCV Service Plan contains Renault services inline with the manufacturer's service schedule, plus comes with a complimentary vehicle safety check to ensure your Renault is in the best condition possible.

Renault LCV Extended Warranty enhancements also available. Refer to the Price Guide for more details.

Service Intervals

24,000 miles / 2 years

Renault Network Services

No-one is better placed than Renault to maintain, fit and repair your Renault, fast. The Renault Minute (maintenance and repair with no appointment necessary) and Renault Rapide Bodycare (bumper scuffs, dings and dents, windscreen, stone chips and interior repairs...) services deliver the highest level of repair and maintenance and offer a full year's guarantee on Original Renault Parts. And don't forget to have a look at our wide range of additional equipment and accessories!

Renault iCare

Renault iCare is an innovative Service, Maintenance & Repair product that supplies Business customers with a fully supported, managed hassle free service and maintenance package.

Renault iCare is a "Pay-As-You-Go" product that insures your vehicle is maintained by Renault technical experts when work is required.

iCare provides the following benefits:

- Full Service, Maintenance & Repair cover in the Renault Dealer Network
- Tyres can be included within the contract at an additional fixed cost
- Ancillary equipment can also be included (at an additional fixed monthly cost)
- Excludes: Damage/Neglect/Abuse/Glass & Bulbs
- · A fixed, pre agreed pence per mile rate
- · No excess mileage charges at the end of the contract
- · No pooled mileage administration
- · Minimalise downtime


For more information and to obtain a quote based on your requirements, please speak to your local Renault Business dealer or visit www.renault.co.uk/icare

Customer Relations

Renault knows the value of communicating with its customers and we have established effective ways to keep in touch with you. If, after speaking to your local Renault dealership, you are not completely satisfied, please contact the Renault UK Customer Relations Team on 0344 3350000† (Mon-Fri 8.00am to 6.00pm, Closed on Bank Holidays. Live Chat Mon-Fri 8.00am to 9.00pm). You can also visit our website www.renault.co.uk or write to us at: Renault UK Ltd, The Rivers Office Park, Denham Way, Maple Cross, Rickmansworth, Hertfordshire, WD3 9YS.

Finance options*

There are a wide variety of ways in which the purchase of a new vehicle can be financed. Renault Finance offers all of them, so whether you're a fleet buyer or private buyer, Renault Finance is ideally placed to tell you which plan or combination of plans best suits your needs and circumstances.



Configure your New Renault Trafic at Business.Renault.co.uk

Although every effort has been made to ensure that the information contained within this brochure is as accurate and up to date as possible, Renault U.K. reserves the right to modify its models without notice, including their characteristics, specifications, equipment and accessories. Brochures inevitably become out of date or inaccurate in some respects, in that such characteristics, specifications, equipment or accessories may be changed after the publication date given below and can differ from the descriptions given or the photos displayed. It is therefore necessary to check with your Renault dealer before purchasing any product that the characteristics, specifications, equipment or accessories of the vehicle on order are as advertised.

Publicis - photo credits: M. Hanisch, Prodigious, @ Renault Marketing 3D-Commerce, RCD, Pagécran - online only - October 2021.

